




# Import a fixture type

- Tap on Fixture Types in the Show Editor
- Tap  to add a new fixture type
- Type in the name of your required fixture type to search through the fixture library
- Tap on the fixture type you want to add
- Set the appropriate [Speed Presets](#)
- Tap Ok
- Tap  and tap upload to server  
**Note: Upload to server will affect the current show**
-  shows successful upload



[Create Custom](#)

[Create OSC](#)

From:  
<https://manual.zacktrack.com/> - **zacktrack**

Permanent link:  
[https://manual.zacktrack.com/doku.php?id=smart:add\\_fixture\\_type](https://manual.zacktrack.com/doku.php?id=smart:add_fixture_type)

Last update: **2020/05/25 11:53**

